HUNZA[™] ^{PURE} OUTDOOR LIGHTING Twin Wall Spot

PROJECT:

TYPE:

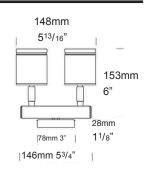
SOURCE:

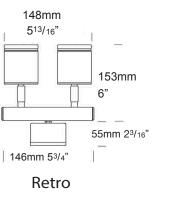
NOTES:

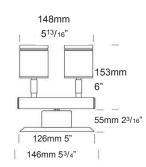
PURELED SPECIFICATIONS C C CULUSTED

FER HEAD	
LED Chip	Cree XHP-50-2 Plug and Play field replaceable LED board
Luminaire Output	600 Lumens @ 1050mA (6 watts), 420 Lumens @ 700mA (4 watts), 240 Lumens @ 350mA (2 watts), delivered from luminaire with unobstructed beam.
Lumens Per Watt	100 Lumens minimum @ 6 watts, delivered from luminaire with unobstructed beam
CRI (3000K)	90+
Colour Temperatures	2700K, 3000K, 4000K
Beam Angles	15, 25, 38, 60
Ingress Protection	IP66
Warranty	Electronics = 5 years Body Cop/ SS = 10 years Body Aluminium = 5 years
Standards	AS/NZS 61046, EN60598 cUL 1838, 2108, 1598 CSA C22.2 No. 250.7, No. 250.0-08, No. 250.0 CE





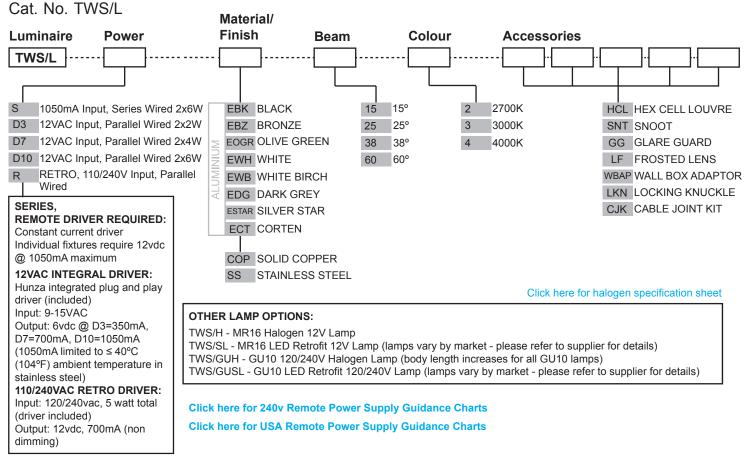




Retro USA/Canada

PRODUCT CONFIGURATION

Please fill in appropriate codes into boxes provided





LUMINAIRE CONSTRUCTION

CNC machined from one of the following metals:

Aluminium:

Body: high corrosion resistant 63.5mm (21/2") x 10mm (3/8") aluminium.

End cap: solid aluminium 63.5mm (21/2") rod. Base and Mounting Plate (Retro™): handspun 2mm (5/64") aluminium. Base cast from virgin CC401 low copper aluminium alloy chromate substrate and high UV resistant polyester powder coat.

Colours:

Black, Bronze, Silver Star, White, White Birch, Olive Green, Dark Grey, Corten.

Copper:

Body: 63.5mm (21/2") x 10mm (3/8"). End cap: solid copper 63.5mm (21/2") rod. Base and Mounting Plate (Retro[™]): handspun 2mm (5/64") copper disk and forged brass.

ACCESSORIES

316 Stainless Steel:

Body: 63.5mm (21/2") x 10mm (3/8"). End cap: solid 316 stainless steel 63.5 (21/2") rod

Base and Mounting Plate (Retro™): investing cast and CNC machined 316 stainless steel.

Step Lens:

10mm (3/8") extra clear, low iron, shatter resistant glass. Lifetime warranty

Gaskets:

Silicone, iron impregnated 220°C (428°F).

Knuckles:

Copper luminaires: 360° rotation and 0-90° elevation, solid brass with anti rust spring. Stainless Steel luminaires: 360° rotation and 0-90° elevation, full stainless steel construction.

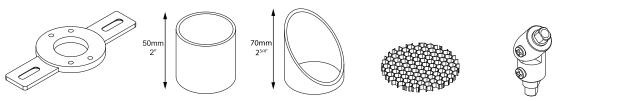
Mountina:

12 volt: the luminaire is mounted to the wall using two 316 stainless screws through a shallow base 28mm (11/8") in depth.

Retro™ (110/240-12volt): a mounting plate is fixed to the wall using two screws and the luminaire is fitted to the mounting plate.

Luminaire Weight:

Low voltage Alum: 0.775kg (1lb 11oz) Cop: 2.230kg (4lb 14oz) SS: 1.750kg (3lb 13oz) Retro™ Alum: 1.100kg (2lb 6oz) Cop: 2.650kg (5lb 13oz) SS: 2.200kg (4lb 13oz)



Wall Box Adaptor

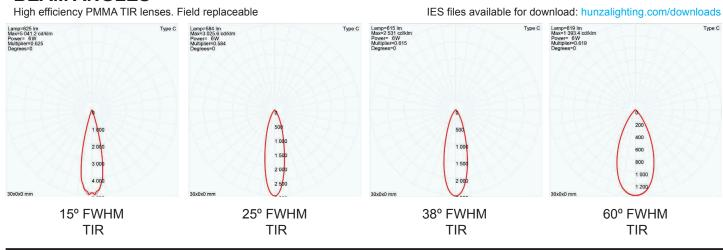
Glare Guard

Snoot

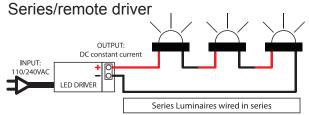
Hex Cell Louvre

Locking Knuckle

BEAM ANGLES

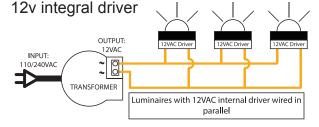


WIRING GUIDE



Diagrams are a guide only, wire colours and polarity may change depending on fixture and country

Available for download: hunzalighting.com/downloads





HUNZA FACTORY 130 Felton Mathew Ave Saint Johns Auckland 1072 New Zealand

Ph: +64-9-528 9471 Fax: +64-9-528 9361 hunza@hunza.co.nz www.hunzalighting.com

Aug 2017 Specifications may change without notification INTERNATIONAL CONTACTS:

http://www.hunzalighting.com/contact.php This document contains proprietary information of Hunza. Its receipt or po not convey any rights to reproduce or disclose its content.