

# Euro Sign Lite

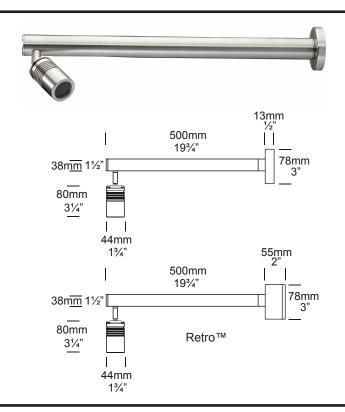
PROJECT:
TYPE:
SOURCE:
NOTES:

# PURELED SPECIFICATIONS ( € CUL)US



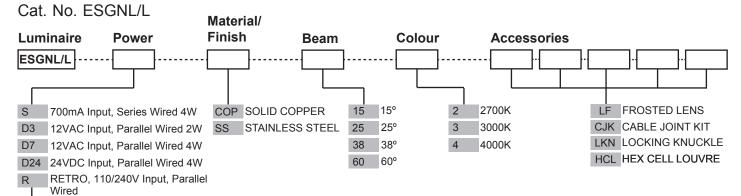
LED Chip	Cree XHP-50-2 Plug and Play field replaceable LED board
Luminaire Output	420 Lumens @ 700mA (4 watts), 240 Lumens @ 350mA (2 watts), delivered from luminaire with unobstructed beam.
Lumens Per Watt	105 Lumens minimum @ 4 watts, delivered from luminaire with unobstructed beam
CRI (3000K)	90+
Colour Temperatures	2700K, 3000K, 4000K
Beam Angles	15, 25, 38, 60
Ingress Protection	IP66

Warranty	Electronics = 5 years Body Cop/ SS = 10 years	
Standards	AS/NZS 61046, EN60598 cUL 1838, 2108, 1598 CSA C22.2 No. 250.7, No. 250.0-08, No. 250.0 CE	



# PRODUCT CONFIGURATION

Please fill in appropriate codes into boxes provided



# SERIES.

# REMOTE DRIVER REQUIRED:

Constant current driver Individual fixtures require 6vdc @ 700mA maximum

# 12VAC INTEGRAL DRIVER:

Hunza integrated Plug and Play Driver (included)

Input: 12VAC, 5watt total. Output: 6vdc @ D3=350mA, D7=700mA

# 110/240VAC RETRO DRIVER: Input:

120/240vac, 5 watt total (driver

Output: 6vdc, 700mA (non dimming)

# 24VDC DRIVER:

Input: 24vdc.

Output: 18vdc @ 700mA constant current (non dimming).

Note: not for USA.

Click here for 240v Remote Power Supply Guidance Charts Click here for USA Remote Power Supply Guidance Charts



Specifications may change without notice. This document contains proprietary information of Hunza. Its receipt or possession does not convey an rights to reproduce or disclose

# LUMINAIRE CONSTRUCTION

CNC machined from one of the following

#### Copper:

Body: 45.4mm x 80mm (13/4" x 31/8") copper rod.

Pole: 38mm x 500mm (11/2" x 193/4") copper tube.

### 316 Stainless Steel

Body: 45.4mm x 80mm (13/4" x 31/8") stainless steel rod.

Pole: 38mm x 500mm (1½" x 19¾") stainless steel tube.

#### Lens:

6mm (1/4") extra clear low iron flush fit shatter resistant glass.

Lifetime Warranty.

#### Gaskets:

Silicone, iron impregnated 220°C (428°F)

Copper luminaires: 360° rotation and 0-90° elevation, solid brass with anti rust spring. Stainless Steel luminaires: 360° rotation and 0-90° elevation, full stainless steel construction.

#### Mounting:

12 volt: The luminaire is mounted to the wall using two 316 stainless screws through a shallow base 15mm (5/8") in depth. A Wall Box Adaptor Plate is available as an accessory to fit 3.0 and 4.0 Junction boxes for USA/Canada.

Retro™ (110/240-12volt): A mounting plate is fixed to the wall using two screws and the luminaire is fitted to the mounting plate.

### **Luminaire Weight:**

Low Voltage

Cop: 2.000kg (4lb 7oz) SS: 1.500kg (3lb 5oz)

# **ACCESSORIES**





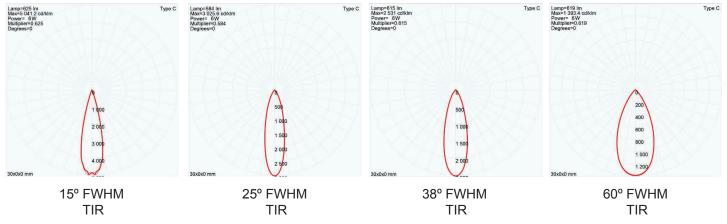
Hex Cell Louvre

Locking Knuckle

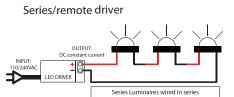
# **BEAM ANGLES**

High efficiency PMMA TIR lenses. Field replaceable

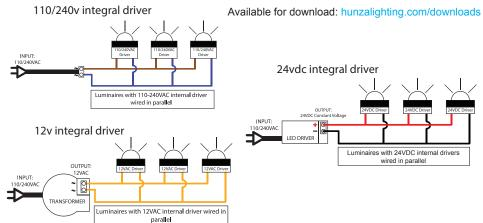
IES files available for download: hunzalighting.com/downloads



# WIRING GUIDE



Diagrams are a guide only, wire colours and polarity may change depending on fixture and country





**HUNZA FACTORY** 

130 Felton Mathew Ave Saint Johns Auckland 1072 New Zealand

Ph: +64-9-528 9471 Fax: +64-9-528 9361 hunza@hunza.co.nz www.hunzalighting.com

Aug 2017 INTERNATIONAL CONTACTS: http://www.hunzalighting.com/contact.php This document contains proprietary information of Hunza. Its receipt or po not convey any rights to reproduce or disclose its content.

Specifications may change without notification