

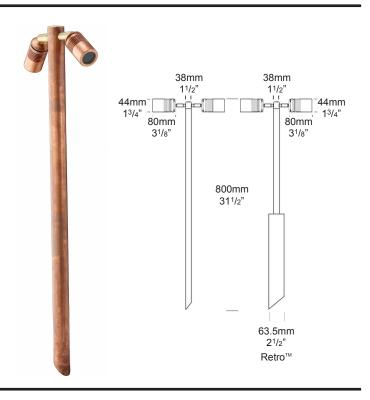
Euro Twin Pole Lite

PROJECT:	
TYPE:	
SOURCE:	
NOTES:	

PURELED SPECIFICATIONS (€ LUSTED US PER HEAD

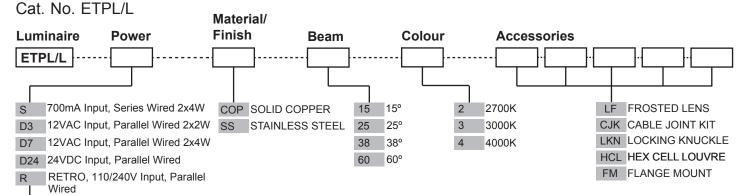
LED Chip	Cree XHP-50-2 Plug and Play field replaceable LED board
Luminaire Output	420 Lumens @ 700mA (4 watts), 240 Lumens @ 350mA (2 watts), delivered from luminaire with unobstructed beam.
Lumens Per Watt	105 Lumens minimum @ 4 watts, delivered from luminaire with unobstructed beam
CRI (3000K)	90+
Colour Temperatures	2700K, 3000K, 4000K
Beam Angles	15, 25, 38, 60
Ingress Protection	IP56/IP66

Warranty	Electronics = 5 years Body Cop/ SS = 10 years
Standards	AS/NZS 61046 cUL 1838, 2108 CSA C22.2 No. 250.7, No. 250.0-08 CE



PRODUCT CONFIGURATION

Please fill in appropriate codes into boxes provided



SERIES,

REMOTE DRIVER REQUIRED: Constant current driver. Individual

fixtures require 6vdc @ 700mA maximum

12VAC INTEGRAL DRIVER:

Hunza integrated Plug and Play Driver (included)

Input: 12VAC, 10 watt total Output: 6vdc @ D3=350mA, D7=700mA

110/240VAC RETRO DRIVER:

Input: 120/240vac, 10 watt total (included)

Output: 6vdc, 700mA (non dimming)

24VDC DRIVER:

Input: 24vdc

Output: 18vdc @ 700mA constant

current (non dimming).
Note: not for USA.

Click here for 240v Remote Power Supply Guidance Charts

Click here for USA Remote Power Supply Guidance Charts



LUMINAIRE CONSTRUCTION

CNC machined from one of the following

Copper:

Body: 45.4mm (1^{3/4}") copper rod. Pole: 38mm (1½") copper tube.

316 Stainless Steel

Body: 45.4mm (1^{3/4}") stainless steel rod. Pole: 38mm (1½") stainless steel tube.

Lens:

6mm (1/4") extra clear low iron flush fit shatter resistant glass. Lifetime Warranty.

Knuckles:

Copper luminaires: 360° rotation and 0-90° elevation, solid brass with anti rust spring. Stainless Steel luminaires: 360° rotation and 0-90° elevation, full stainless steel construction.

Gaskets:

Silicone, iron impregnated 220°C (428°F)

Mounting:

The pole 850mm (33½") is directly mounted into the earth. A Flange Mount option is available for mounting onto hard surfaces. Retro $^{\text{TM}}$ version is set into concrete.

Luminaire Weight:

Low Voltage

Cop: 1.900kg (4lb 3oz) SS: 1.550kg (3lb 7oz)

Retro™

Cop: 2.800kg (6lb 3oz) SS: 2.600kg (5lb 12oz)

ACCESSORIES







Locking Knuckle

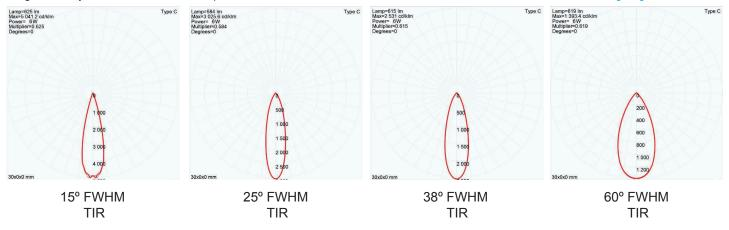


Flange Mount

BEAM ANGLES

High efficiency PMMA TIR lenses. Field replaceable

IES files available for download: hunzalighting.com/downloads

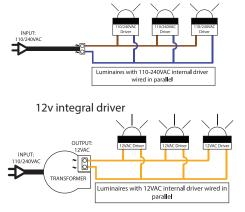


WIRING GUIDE

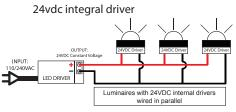
Series/remote driver

Diagrams are a guide only, wire colours and polarity may change depending on fixture and country

110/240v integral driver



Available for download: hunzalighting.com/downloads



Specifications may change without notification

Aug 2017



HUNZA FACTORY

130 Felton Mathew Ave Saint Johns Auckland 1072 New Zealand Ph: +64-9-528 9471 Fax: +64-9-528 9361 hunza@hunza.co.nz www.hunzalighting.com INTERNATIONAL CONTACTS:
http://www.hunzalighting.com/contact.php
This document contains proprietary information of Hunza. Its receipt or possession does not convey any rights to reproduce or disclose its content.