

Euro Wall Spot

PROJECT:	
TYPE:	
SOURCE:	
NOTES:	

PURELED SPECIFICATIONS (€ LUSTED US



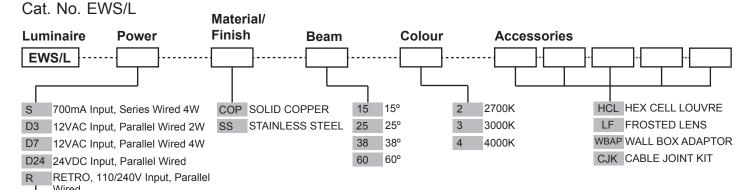
LED Chip	Cree XHP-50-2 Plug and Play field replaceable LED board
Luminaire Output	420 Lumens @ 700mA (4 watts), 240 Lumens @ 350mA (2 watts), delivered from luminaire with unobstructed beam.
Lumens Per Watt	105 Lumens minimum @ 4 watts, delivered from luminaire with unobstructed beam
CRI (3000K)	90+
Colour Temperatures	2700K, 3000K, 4000K
Beam Angles	15, 25, 38, 60
Ingress Protection	IP66
Warranty	Electronics = 5 years

ingress Protection	IF00
Warranty	Electronics = 5 years Body Cop/ SS = 10 years
Standards	AS/NZS 61046, EN60598 cUL 1838, 2108, 1598 CSA C22.2 No. 250.7, No. 250.0-08, No. 250.0 CE



PRODUCT CONFIGURATION

Please fill in appropriate codes into boxes provided



SERIES REMOTE DRIVER REQUIRED:

Individual fixtures require 6vdc @ 700mA maximum

12VAC INTEGRAL DRIVER:

Hunza integrated Plug and Play Driver (included)

Input: 12VAC, 5watt total. Output: 6vdc @ D3=350mA, D7=700mA

110/240VAC RETRO DRIVER:

Input: 120/240vac, 5 watt total (driver Output: 6vdc, 700mA (non dimming)

24VDC DRIVER:

Input: 24vdc. Output: 18vdc @ 700mA constant current (non dimming). Note: not for USA.

Click here for 240v Remote Power Supply Guidance Charts Click here for USA Remote Power Supply Guidance Charts



LUMINAIRE CONSTRUCTION

CNC machined from one of the following

Copper:

Body: 45.4mm x 80mm (1^{3/4}" x 3^{1/8}") copper rod.

Flange: 70mm (3½") solid copper rod. Base and Mounting Plate (Retro™): handspun 2mm (5/64") copper disk and forged brass.

316 Stainless Steel

Body: 45.4mm x 80mm (1^{3/4}" x 3^{1/8}") stainless steel rod.

Flange: 70mm (3½") 316 stainless steel rod. Base and Mounting Plate: investing cast and CNC machined 316 stainless steel.

Lens:

6mm (1/4") extra clear low iron flush fit shatter resistant glass. Add Hex Cell Louvre accessory for glare control.

Gaskets:

Silicone, iron impregnated 220°C (428°F)

Knuckles

Copper luminaires: 360° rotation and 0-90° elevation, solid brass with anti rust spring. Stainless Steel luminaires: 360° rotation and 0-90° elevation, full stainless steel construction.

Mounting:

12 volt: The luminaire is mounted to the wall using two 316 stainless screws through a shallow base 15mm (5/8") in depth. A Wall Box Adaptor Plate is available as an accessory to fit 3.0 and 4.0 Junction boxes for USA/Canada.

Retro[™] (110/240-12volt): A mounting plate is fixed to the wall using two screws and the luminaire is fitted to the mounting plate.

Luminaire Weight:

Low Voltage

Cop: 0.700kg (1lb 9oz) SS: 0.415kg (15oz)

Retro™

Cop: 1.120kg (2lb 8oz) SS: 1.150kg (2lb 9oz)

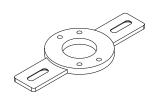
ACCESSORIES







Locking Knuckle

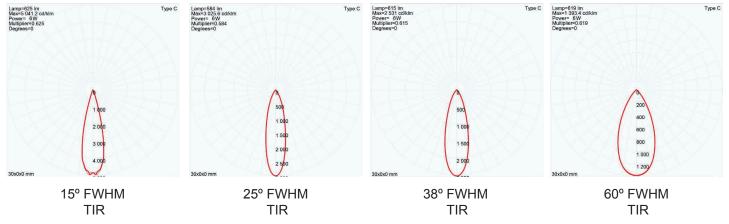


Wall Box Adaptor

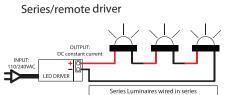
BEAM ANGLES

High efficiency PMMA TIR lenses. Field replaceable

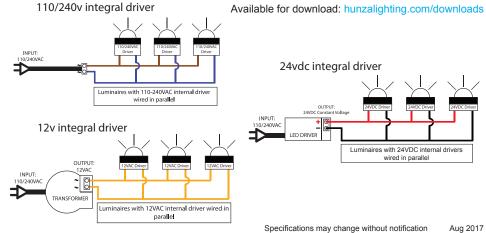
IES files available for download: hunzalighting.com/downloads



WIRING GUIDE



Diagrams are a guide only, wire colours and polarity may change depending on fixture and country





HUNZA FACTORY

130 Felton Mathew Ave Saint Johns Auckland 1072 New Zealand Ph: +64-9-528 9471 Fax: +64-9-528 9361 hunza@hunza.co.nz www.hunzalighting.com INTERNATIONAL CONTACTS:
http://www.hunzallighting.com/contact.php
This document contains proprietary information of Hunza. Its receipt or possession does not convey any rights to reproduce or disclose its content.